





Effective GCSE Revision Skills Evening

Supporting your child's well-being

Good preparation, subject specific revision strategies, revision guides, workbooks, websites and practice papers

Setting up a revision timetable and planning revision sessions

GCSE examination requirements and regulations



Achieving Excellence in a Learning Community





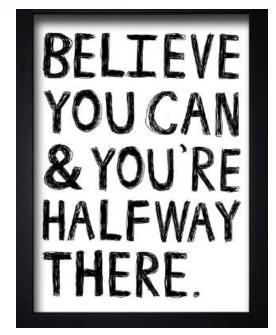
Supporting your child's wellbeing

Assistant Headteacher Ms Jerham



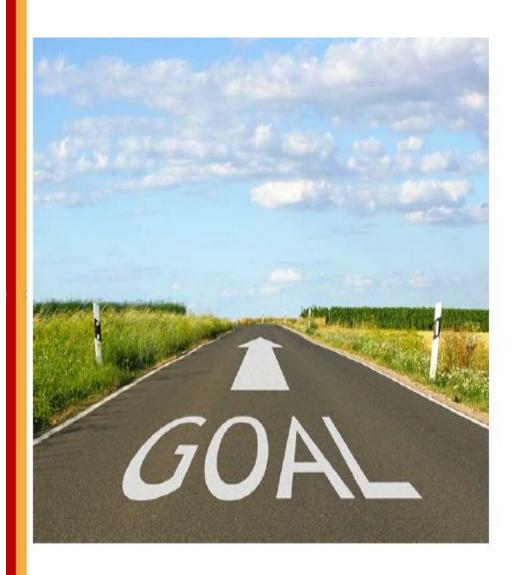
Achieving Excellence in a Learning Community
























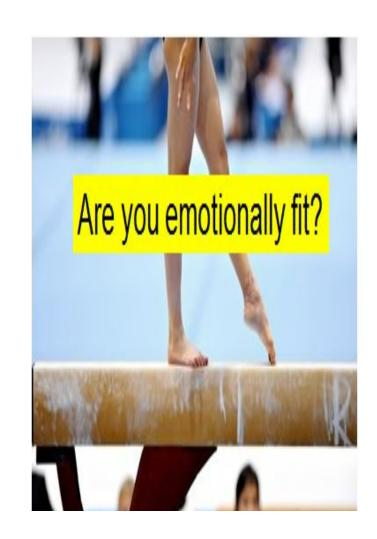
What is Mental Energy?

Mood thinking good – feeling good – performing good

Motivation and willpower initiative & procrastination

Focus effectiveness and duration

Confidence perception - performance







PRODUCTIVE ZONE

RESULTS - High concentration, effective, energetic, proactive

BURNOUTZONE

TOXIC – Out of control, panic, disconnected, worried, anxious, angry, fearful, reactive

PERFORMANCE ZONE

ACHIEVEMENTS – Focused, in the flow, positive stress, fulfilment, completion

RECOVERY ZONE

ENERGISING – Meditative, relaxed, regenerative, comfortable, peaceful, reflective





Zones of Regulation

Red Zone



Describes extremely heightened states of alertness and intense emotions

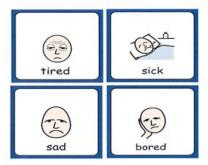




Blue Zone



Describes low states of alertness and down feelings.



Yellow Zone



Describes a heightened state of alertness and elevated emotions; however, one has some control









Green Zone



Describes a calm state of alertness. This is the zone where optimal learning occurs





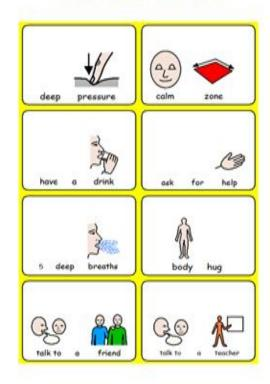


How to regulate behaviour

Red Zone



Yellow Zone





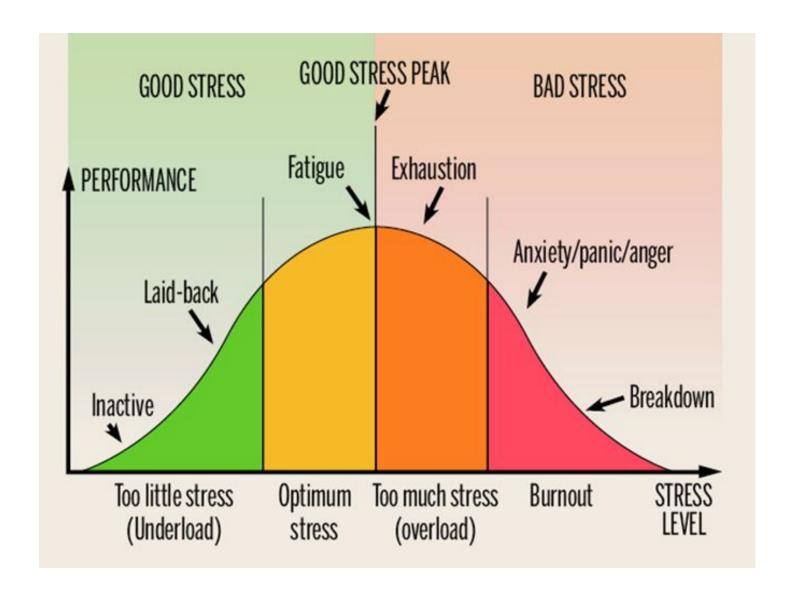
How to regulate behaviour

Blue Zone





Is Stress Harmful or Helpful?





Stress Management Exams can make you feel / result in:

Anxious


Worried

Irritable

Fearful

Pressured

Scared



Loss of sleep

Headaches

Tired

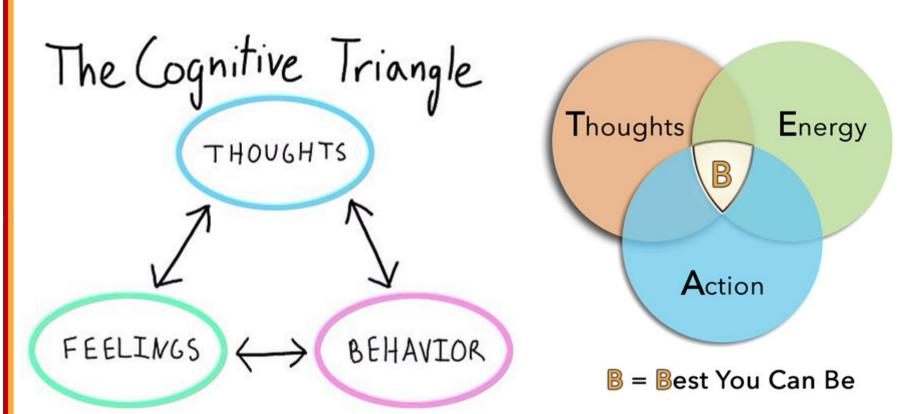
Tense

Moody


Panic attacks



Thoughts, behaviour and emotions



Be supportive: if you have teenagers not doing what you think they should, shaming isn't going to be helpful in changing their behaviours...



...we are curious about behaviour?





Your young person may not be able to express how they feel, or what they are thinking, so their behaviours may be a clue:

https://beaconhouse.org.uk/wp-content/uploads/Hidden-Needs.pdf

Look for body cues - what is your child's body telling you?



Ealing Schools Counselling Partnership

Supporting children, families and schools



Parents drop-in: 9-10am Every Thursday & Friday (Term time only)

Meet your ESCP Team

We are in school on Thursdays and Fridays. Please feel free to catch us to say hello and introduce yourself anytime!



Michelle Hanafi Counselling Services Manager Thursdays and Fridays

Mhanafi1.307@lgflmail.com 07469714459



Anita <u>Bravin</u> Child Psychotherapist Fridays



Dorothy McNeill Child Psychotherapist Thursdays



Proud Prepared Persevering Principled

A good set of GCSE results will provide you with a passport to further and higher education.

Good preparation, subject specific revision strategies, PiXL apps, Seneca, March PPEs and intervention programme.

KS4 Achievement -Ms Hagel

Maths & Computing

Achieving Excellence in a Learning Community

Resourceful and quiet working environment



 Have the PPEs revision timetable visible and keep a record of what they have done each day.



 They should be equipped with paper, pens, highlighters, textbooks, calculator, post-its, past papers, etc.



 They need to organise their subjects/topics in a set of notes: flash cards, mind maps, flow charts, mnemonics, musical jingles, post it notes, etc.




 They should try not to eat 'junk' food. Fruit and nuts are ideal to graze on. They should keep hydrated with water, not coffee or fizzy drinks.



Evidence Informed learning / revision strategies

Please refer to your child's planner or for more information
Learning Scientists


Website



EARNINGSCIENTISTS.ORG

All of these strategies have supporting evidence from cognitive psychology. For each s we explain how to do it, some points to consider, and where to find more information.





Home learning / Revision Top Tips



Effective

Quizzing - Practising exam style questions

Mind maps / spider diagrams

Flash cards

Acronyms

Mnemonics

Using images with words

Not Effective

Re-reading textbooks

Highlighting information

Reviewing notes

Cramming

These focus on getting information 'in' rather than getting information 'out'

Exam Information



GCSE, BTEC and Technical Awards Examination Information

Subject Exam board		Exam	How many exams	Duration	Exam Information	Internal exam (IE) Controlled Assessment (CA Coursework (CW)
English Language	AQA	100%	2	1 ¾ hrs 1 ¾ hrs	Paper 1 – creative reading and writing Paper 2 – Non-fiction: reading and writing	
English Literature	AQA	100%	2	1 ¾ hrs 2 ¼ hrs	Paper 1 – Shakespeare and the 19 th century novel Paper 2 - poetry	
Mathematics Higher - Grades 4-9 Foundation - Grades 1-5	Edexcel	100%	3	1½ hrs 1½ hrs 1½ hrs	Paper 1 Non-Calculator Paper 2 Calculator Paper 3 Calculator	
Combined Science	Edexcel	100%	6	1% hrs 1% hrs 1% hrs 1% hrs 1% hrs 1% hrs	Paper 1 - Biology Paper 2 - Biology Paper 1 - Chemistry Paper 2 - Chemistry Paper 1 - Physics Paper 2 - Physics	
Triple Science Multiple choice questions Short answer questions Calculations Extended open response questions	Edexcel	100%	6	1¼ hrs 1¼ hrs 1¼ hrs 1¼ hrs 1¼ hrs 1¼ hrs	Paper 1 - Biology Paper 2 - Biology Paper 1 - Chemistry Paper 2 - Chemistry Paper 1 - Physics Paper 2 - Physics	
History	History Edexcel 30% 3 1¼ hrs Paper 1 – Crime and Punishment through time C1000 present 30% 1¼ hrs Paper 2 – Superpower relations 1941-1991 / Early Elizabethan England 1558-1588 Paper 3 – Germany 1918-39		Paper 1 – Crime and Punishment through time C1000- present Paper 2 – Superpower relations 1941-1991 / Early Elizabethan England 1558-1588			

Subject Intervention Programme



For the last 4 weeks, during PSHCE, students attended a revision or subject specific session to support them with their coursework or preparation for the March PPEs.

- History
- Graphics
- Geography
- Art
- Resistant Materials
- Textiles
- Maths

Daily Intervention Programme



All departments have organised intervention sessions at lunchtime and after school for Year 11 students. Please encourage your child to attend these subject support, revision and catch up sessions to help with preparation towards their March PPEs and public Examinations. If your child needs to attend a targeted session (indicated on the programme with an asterisk*), you will be sent an email or letter by the Head of Department.

	MONDAY	TUESDAY	WEDNESDAY	THURSDAY	FRIDAY
LUNCH	Media Catch up	Media Catch up	Media Catch up	Media Catch up	Media Catch up
LOIVEIT	Mr Fleary – C211	Mr Fleary – C211	Mr Fleary – C211	Mr Fleary – C211	Mr Fleary – C211
TIME	History Grade 7-9	Drama 'drop in' coursework / exam	Graphics	German	Graphics
	Ms Ervin – E102	Ms Maddox – F01	Ms Sackie-Richards – A12	Ms Reed D05	Ms Sackie-Richards – A12
	Graphics	GCSE PE	German	German	*Spanish
	Ms Sackie-Richards – A12	Ms Jerham and Ms Brown – C106	Ms Malik - D03	Ms Malik D03	Ms Roberts – D02
	300000	Control of the Control of Control	and the state of t	Cartesta Antonio (1970) Automos	Ms Gutierrez – D13
	Art	Textiles	Art	Graphics	
	Ms Sharpe - A02	Ms Johnson - A06	Ms Sharpe - A02	Ms Sackie-Richards – A12	Art Ms Sharpe - A02
	German	Graphics		Textiles	Wis sharpe - Auz
	Ms Reed - D05	Ms Sackie-Richards – A12		Ms Johnson A06	
	•C	A		Art	
	*Geography – Paper 1 Topics (Physical) Mr Noraika – E103	Art Ms Sharpe - A02		Ms Sharpe - A02	
	Mr Woodhill – E104				
		Resistant Materials			
		Ms Short – A01			
AFTER		Science revision – 21 Jan to 11 Feb	Drama 'drop in' coursework / exam	Graphics	
AFIER		Lab 201 – 206	Ms Maddox – F01	Ms Sackie-Richards – A12	
SCHOOL		The Science department are organising a	Resistant Materials – NEA support	German	
SCHOOL		four-week Revision Programme.	Ms Short – A01	Ms Malik - D03	
*compulsory for					
some students		There will be 6 sessions each week: • Two Biology topics	Graphics Ms Sackie-Richards – A12	*History Grade 4-6 Ms Ervin – E102	
		Two Chemistry topics	Wis gatage-riterial us - A12	Wis CIVIII — C102	
		Two Physics topics	Maths Clinic - open to all	*Geography - Paper 1 Topics	
			Information about teacher and room	Mr White – E104	
		Students are encouraged to come along to as many sessions as they can to support their	can be found on the maths office door	Mr <u>Noraika</u> – E103	
		revision for the March PPEs.			

Science Intervention Programme



TUESDAY from 3.15 - 4.00pm

Each session will involve a demonstration of the core practical followed by

how to answer examination questions based on the practical.

Date	Biology	Chemistry	Physics
21.1.20	Osmosis: Lab 202	Electrolysis: Lab 206	Investigating acceleration: Lab 204
	Staff: AVI, DMI	Staff: VWR, PHE	Staff: ARA, JFA
	Enzymes: Lab 201	Rates of reaction: Lab 205	investigating waves: Lab 203
	Staff: KNA, MVI	Staff: GTU, THA	RSC, KTA
28.1.20	Photosynthesis: Lab 202	Preparing Copper Sulphate: Lab 206	Investigating resistance: Lab 204
	Staff: MCL, DMI	Staff: VWR, MVI	Staff: ARA, JFA
	Quadrats: Lab 201	Investigating inks: Lab 205	Investigating the specific heat capacity of water: Lab 203
	Staff: PHE, THA	Staff: GTU, KNA	Staff: RSC, KTA
4.2.20	Osmosis: Lab: 202	Electrolysis: Lab 206	Investigating acceleration: Lab 204
	Staff: AVI, DMI	Staff: VWR, PHE	Staff: ARA, JFA
	Enzymes: Lab 201	Rates of reaction Lab 205	Investigating waves: Lab 203
	Staff: KNA, MVI	Staff: GTU, THA	Staff: RSC, KTA
11.2.20	Photosynthesis: Lab 202	Preparing Copper Sulphate: Lab 206	Investigating resistance: Lab 204
	Staff: MCL, DMI	Staff: VWR, MVI	Staff: ARA, JFA
	Quadrats: Lab 201	Investigating inks: Lab 205	Investigating the specific heat capacity of water: Lab 203
	Staff: PHE, THA	Staff: GTU, AVI	Staff: RSC, KTA

Holiday Intervention Programme



There are several revision and intervention sessions organised for Year 11 students during February half term.

If your child needs to attend one or more of these sessions, you will receive an email for the teacher or Head of Department.

The whole day sessions are from 10:00 until 15:00 and the half day sessions are from 10:00-12:00 or 13:00-15:00.

Your child will need to sign in at reception before attending the revision or intervention session.

2019	EXAMPLE OF PREVIOUS REVISION SESSIONS
Monday	Spanish - Ms Roberts and Ms Gutierrez History Germany Paper 3 - Mr Carlin Textiles - Ms Johnson Double Science – Ms Fauntleroy
Tuesday	Graphics – Ms Sackie Richards Music – Ms Wickens Textiles – Ms Johnson PE – Mr Simmonds
Wednesday	English – Ms Sugden History Elizabeth Paper 2 – Mr Eagleton (pm)
Thursday	RS Christianity Paper 1 – Ms Thomas English – Ms Sugden History Cold War – Ms Kular (am) Double Science – Ms Fauntleroy
Friday	RS Islam Paper 2 – Ms Thomas German Environmental topic – Ms Reed (am) German Homeless topic – Ms Reed (pm)

March PPEs



Year 11 Pre-Public Examinations Timetable (2nd - 13th March 2020)

	Period 1	Period 2	Break	Period 3	Period 4	Lunch	Period 5
Monday 2 nd	PE: Health & 1hr 15mins	Performance		English Lang 1hr 45mins	guage Paper 1		
Tuesday 3 rd		ess Exam 1 1hr cience Paper 1: vstems	B R			L	Science / Biology 1hr 10mins / 1hr 45mins
Wednesday 4 th	MFL Listenin (F) 1hr 20mii (H) 1hr 45mi	ns	E A K	*NCFE Busin 2hrs GCSE Busin 1hr 45mins		N C H	
Thursday 5 th	Maths (Non 1hr 30mins	Calc) Paper 1					*Geography 1hr 30mins
Friday 6 th	Science / Che 1hr 10mins /	Control of the Contro		RS: Religion (Christianity	& Ethics y) 1hr 45mins		
Monday 9 th		ience Paper 2: k Programming		English Lang	guage Paper 2		
Tuesday 10 th	Maths (Calc) 1hr 30mins	Paper 2					History: Crime & Punishment 1hr 15mins
Wednesday 11 th	MFL Writing 1hr 15mins		B R E	2hrs	ness Exam 3 ess Paper 2	L U N C	
Thursday 12 th	Maths (Calc) 1hr 30mins	Paper 3	ĸ			н	*RS: Peace & Conflict (Islam) 1hr 45mins *PE: Fitness & Body Systems 1hr 45mins
Friday 13 th	Science / Phy 1hr 10mins /	Control of the second of the s		Drama 1hr 45mins			THE TOTALIS

*These examinations are actual Public Examinations *These afternoon exams will start at 1:30pm

March PPEs Timetable



Week 2	AM Reg	Period 1	Period 2	Period 3	Period 4	Q1 - 10°	Period 5
Monday 9 Mar	Tutor groups	Computer Science PPE - Algorithms & Programming - 1½ hrs Normal lesson - PSHCE	Computer Science PPE - Algorithms & Programming - 11/2 hrs Normal lesson - Option W	English Lang PPE Paper 2 - 1¾ hrs	English Lang PPE Paper 2 - 1¾ hrs	L	Normal lesson – Science
Tuesday 10 Mar	Tutor groups	Maths PPE - Paper 2 Calc - 1½ hrs	Maths PPE - Paper 2 Calc - 1½ hrs	Normal lesson – PE / English	Normal lesson – Science	U	History PPE - Crime & Punishment - 11/4 hrs Normal lesson - Option Y
Wednesday 11 Mar	Tutor Groups	MFL PPE - Writing 1¼ hrs	MFL PPE - Writing 1¼ hrs	NCFE Business EXAM 3 - 2 hrs GCSE Business PPE Paper 2 - 13/4 hrs		N	
		Normal lesson – Maths	Normal lesson – Option X	Normal lesson – English	Normal lesson – Option W		Normal lesson – Science
Thursday 12 Mar	Tutor groups	Maths PPE - Paper 3 Calc - 1½ hrs	Maths PPE - Paper 3 Calc - 1½ hrs	Normal lesson –	Normal lesson –	С	Conflict (Islam) 13/4 hrs Normal lesson –
Friday 13 Mar	Tutor groups Physics PPE 11/6 or 13/4 hrs Double Science students to return to their lesson Normal lesson — Option Y		Maths Drama PPE - 13/4 hrs Normal lesson - Option X	Option X Drama PPE - 1¾ hrs Normal lesson - Option Z	Н	Option W Normal lesson – Maths	

March PPEs...be prepared

- CLEAR PLASTIC PENCIL CASE
- Black Pens (at least 2)
- Pencils (at least 2)
- Ruler
- Eraser
- Sharpener
- Calculator
- Protractor & Compass (Maths)





English Intervention strategy



All students have a Tuesday class which is set by *current* attainment. This allows us to tailor these classes to meet the needs of specific learners and provide smaller class sizes to students with greater need.

We are using these lessons to revise both the English Language and Literature course.

This strategy, informed by Cognitive Load Theory, has helped us to pattern a thorough revision programme across Year 11.

Students will now need to begin revisiting all of the content we have been covering.

English Intervention strategy



The English Department have worked hard to produce detailed revision packs covering all aspects of the English Language and Literature course.

We will be distributing paper copies of these to students to compliment Revision Plan scheduling.

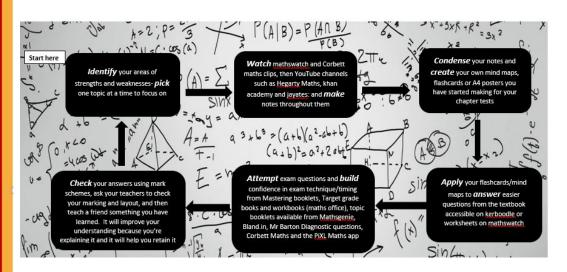
This means that all revision resources for English are easily accessible and located in the same place.

This should focus your child's efforts on material that is definitely relevant to our qualification and meeting the AQA specification.

Maths Intervention Programme

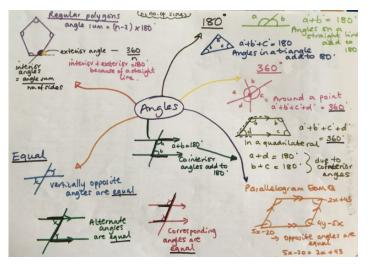


How To Revise Maths



k mahinatch Angles		moons cli
Angles on a straight	line add up to	0 160.
a+6+C = 180	are	video 35
clie45		
A DIST IN A ANDONIO	44 unto 180 .	video 37
angles in a triangle a	the	21
a+6+0 = 180 DE		
A sign a must de pain à	add unto 3	60
Angles around a point	t +d = 360	video 30
792	clip 45	
a and it a quade trade.	al add to 3	60 Pa 49
chip 123 video arthur	+ 0 = 360	60 40

hapter	Topic	Mymaths Lesson Numbers	Mathswatch Clip Number	Mastered it?		
1	Place Value and Rounding	1001, 1004, 1005, 1013, 1072, 1392	1, 2, 3, 31, 32, 90, 91, 92,	0	9	8
	Adding and Subtracting whole numbers, decimals and negative numbers	1007,1020, 1028, 1068	68, 75, 19, 20, 21, 22, 23, 27, 30	0	9	8
	Multiplying and dividing whole numbers, decimals and negative numbers	1167, 1393, 1011, 1068, 1916, 1917	17, 18, 66, 67, 77	0	8	8
2	Simplifying expressions	1158, 1186, 1187, 1178, 1179	7, 33, 34, 35, 36,	@	8	
	Indices	1033, 1045, 1064, 1301	29, 82, 131, 154	8	8	
	Expanding and Factorising 1	1155, 1247	93, 94, 95, 134, 157	@	8	- 3
	21 200 12500 NEWS NO			8	8	
3	Angles and Lines and Bearings	1082, 1086, 1109	9, 10, 12, 13, 45, 46, 124	8	8	3
	Triangles and Quadrilaterals	1080, 1102, 1130, 1141	120, 121, 122,	9	8	
	Congruence and Similarity	1119, 1148	144, 166, 200	8	9	1 3
	Polygon Angles	1100, 1320	123	@	9	

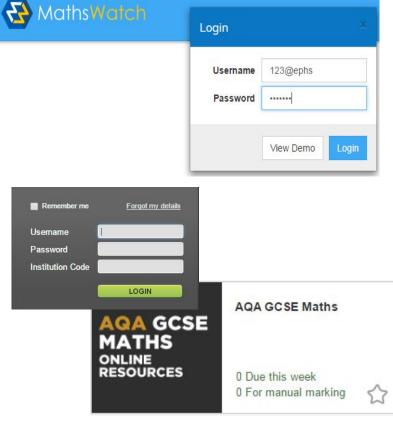


Tools to help your child revise maths



- MyMaths teaching tool
 - Username Elthorne
 - Password Octagon
- MathsWatch revision tool
 - Username 3 or 4 numbers @ephs
 - Password password (unless they have changed it)
- Kerboodle website text book
 - **□** Username first initial and surname
 - ☐ Password their own
 - ☐ Institution code bg2





How to help your child revise maths



MathsWatch Ltd

Six Week Revision Schedule for the GCSE Higher Maths Exam

	Number	Algebra	Ratio & Proportion		Probability & Stats	Total time of clips (OMM)	Grade	Completed?
Monday	32			48, 49, 50, 54, 55, 56		7 mins	2	
Tuesday	66, 67, 68, 69	93, 94, 95	105	112		9 mins	3	1
Wednesday	70, 71, 72, 73, 74	96, 97	106			8 mins	3	
Thursday	75, 76, 77	98, 99	107	113		7 mins	3	
Friday	78, 79, 80	100, 101		114a/b, 115		8 mins	3	
Saturday				ALL CONTROL DATE OF		0000000000000		
Sunday								
Monday	81, 82, 83	102, 103, 104			125, 126	8 mins	3	-
Tuesday	84, 85			116, 117, 118, 119	127a/b	8 mins	3	
Wednesday	86, 87, 88, 89		108, 109, 110, 111		128, 129	10 mins	3	
Thursday	90, 91, 92			120, 121, 122, 123, 124	130a/b	10 mins	3	
Friday	131, 132	133		145, 146a/b, 147		7 mins	4	
Saturday								
Sunday								
Monday	À.	134a/b, 135(a or b)	142, 143	148		6 mins	4	
Tuesday		136, 137	144	149		4 mins	4	
Wednesday		138, 139, 140, 141	_		151	5 mins	4	
Thursday				150a/b	152, 153	4 mins	4	
Friday	154, 155, 156		164	165	3	5 mins	5	
Saturday			•					-
Sunday								
Monday		157, 158, 159a/b		166, 167		6 mins	5	
Tuesday		160, 161, 162, 163		168		5 mins	5	
Wednesday		11177		169, 170, 171	175	4 mins	5	
Thursday	il the second			172, 173, 174	176	4 mins	5	
Friday	177	178, 179, 180				4 mins	6	
Saturday								
Sunday								
Monday				181(a or b), 182	185, 186, 187	5 mins	6	
Tuesday				183, 184		2 mins	6	
Wednesday	188, 189	190, 191		200	204	6 mins	7	
Thursday		192, 193, 194		201, 202, 203		6 mins	7	
Friday		195, 196, 197, 198	199		205	6 mins	7	
Saturday								
Sunday								
Monday	206	208, 209				3 mins	8/9	
Tuesday	207a/b	210, 211				4 mins	8/9	
Wednesday	9	212, 213		217		3 mins	8/9	
Thursday	0)	214, 215		218		3 mins	8/9	
Friday		216		219		2 mins	8/9	





Learn 2x Faster

Your Courses Add Course

Age group

Subject

Exam board



Biology: AQA A Level



Biology: AQA GCSE Foundation



Biology: AQA GCSE Higher



Biology: CIE iGCSE Higher



Biology: Edexcel GCSE Foundation



Biology: Edexcel GCSE Higher

ELTHORNE PARK REVISION SHOP










































Setting up a revision timetable and planning revision sessions

	M	T	w	Th	F	Sat	Sun
Early-mid am							
Mid-late am							
Early-mid pm							
Late pm							

Deputy Headteacher Mr Ward



Achieving Excellence in a Learning Community

Making a revision timetable





- 1. Find out what you need to know: when are your exams and what do you need to cover for each one? Make a list of all the topics that you need to cover for each exam.
- 2. Add the dates and times of your exams to your revision timetable and block out when you are busy.
- 3. Divide your revision time into manageable chunks. For some people this might be 25 minutes, for others it may be 40-45 minutes.
- 4. Start to put your revision topics into your revision timetable. Make sure that you plan to come back to each topic several times.
- 5. Make sure that you start early in the day during holidays and at weekends and schedule your toughest topics first.
- 6. Give most time to the subjects that you find most difficult.
- 7. Plan breaks, rewards and don't stop doing sports and exercise during your revision
- 8. Review your plan as you go along: tick off successful revision chunks.

Revision Plan



All students will be provided with a bespoke revision plan as a pack, an app and online. The plan will set out tasks to be completed each day from Wednesday 5th February. The plan will provide a minimum amount of revision to be completed. More can be completed! The tasks set on the plan have been set by teachers at this school. The software arranges the plan so that the tasks are ordered and prioritised according to examination dates and times. The plan will be emailed to students and parents. To begin with home learning will continue on SMHW at the same time as RevisionPlan but as each subject area finishes teaching the course content, there

will be a shift towards revision-focused homework.

WEEK 2:

Monday

1: English Language

English Language Paper 1: Complete the revision booklet chapter entitled 'Paper 1: SOURCE 1: Question 2 – analysing language'

2: Geography

Seneca/Exam questions



1: Computer Science

Sorting Algorithms:

Before attempting these tasks, look at the link below.

Explain how you could use a Bubble Sort to sort the following list into the correct order: 9, 5, 4, 15, 3, 8, 11, 2

Using the same list as above, explain how you could use an Insertion Sort to sort the numbers into the correct order.

Using the same list as above, explain how you could use a Merge Sort to sort the numbers into the correct order.

By searching online, find examples of algorithms for the Bubble, Insertion and Merge sorts.

Tuesday 8 Dec 2018

Reference:

https://www.advanced-ict.info/interactive/algorithms.html

2: Food & Nutrition

Macronutrients: Fats (page 10)

Explain the chemical structure of fats

What are the sources of saturated fats?

Why are saturated fats bad for our health?

What are the sources of monounsaturated fats?

What are the sources of polyunsaturated fats?

Easter: The final push...



'Good exam results are made in the Easter holidays'

"The best GCSE and A-level results don't go to the cleverest students — they go to those who revised in the Easter holidays."





GCSE examination requirements and regulations

Data Manager Mr Ryan



Achieving Excellence in a Learning Community

Exams Office



- **□** Examinations Officer is Ms Yates
- Responsible for the logistical organisation of the examination series, as well as being the point of contact for the awarding bodies (EdExcel etc)
- ☐ The exams office is staffed during term time only from 8am 4pm.
- Contact either by telephone (020 8566 1166 ext 1052) or by email (elthorne@ephs.ealing.sch.uk)

Timing of Exams



- ☐ Written exams are scheduled to run from 11th May 24th June. Contingency day is Wednesday 24th June. Students must be available for examinations up to and including that date, in case of a national event that requires exams to be rescheduled.
- □ The dates and times of exams cannot be changed they are set by the awarding bodies and we have no control over them.
- Where there are clashes (where two exams are timetabled at the same time), the affected students must sit one of the exams immediately before or immediately after the other one.

Timetables and Guidance



- Personalised
 timetables with
 rooms and seats will
 be issued just after
 Easter
- Included will be detailed guidance on the exams process



GCSE / GCE / BTEC Examinations

Summer 2019

A Guidance Manual for Students and Parents/Carers

This manual has been written to give you, the student, and your parents/carers, a clear understanding of the rules and regulations set by the school and by the relevant examination bodies.

Our aim is to make the examination experience as stress free and successful as possible for all students. Please take the time to read through the manual so you are clear about the examination process and what to expect when you come into the exam room. It should also clarify what is expected of you during the examinations.

If you have any queries about the information in the manual, or about examination procedures before or after any exam, please contact the Examinations Officer, Ms Yates (Tel: 0208 566 1166 ext 1052).

Mobile phones and Watches

Mobile Phones and other electronic devices (including electronic watches) are <u>not allowed</u> into the examination room under any circumstances. If you are found with a mobile phone or any other electronic device in your possession in the exam room (even if it is switched off), the school must report this to the Awarding Body, and this is likely to result in disqualification.

All wrist watches must be removed and placed on the exam desk.

Bags and coats

Bags and coats must be placed where the invigilators indicate, you may not have them at your feet. Please do not bring valuables with you when sitting an exam. The school accepts no liability for any items left in bags.

Student Lanyards

Students must wear their lanyards at all times. Students may be refused entry into the exam room without a lanyard or a valid note of explanation from their Head of Year.

Exam Timetable



Check it....twice! - Let **Ms Yates** know if something doesn't appear to be correct.

Date & Time of each exam - note them carefully!

Your details - let us know if any of them are incorrect. If you apply to another sixth form or college they will need your UCI and ULN numbers

The **room** for each of your exams, along with your **seat row and number**\

Individual Candidate Timetable

Season : Name : Summer 2015 Ann Other

Candidate Number: 1234

evamo

UCI:

718650077215W

Year: 11
Reg Group: 11N

ULN:

4368835483

Date		Start Time	Board	Level	Element Code	Element Title	Component Code	Component Title	Duration	Room	Seat
Tue 19 N	May	8:45AM	OCR	GCE/B	G481	Physics: Mechanics	G481/01	Physics: Mechanics Written Paper	1h 00m	Sports Hall	E4
Wed 20	May	8:45AM	EDEXL/GCE	GCE/B	6664	Core Mathematics 2	6664 01	Core Mathematics C2	1h 30m	Sports Hall	A4
Thu 21 N	May	1:30PM	OCR	GCE/B	F211	Biology: Cells, Exchange & Transport	F211/01	Biology: Cells, Exchng & Trnspt Wrtn	1h 00m	Sixth Form Common Room	C4

The exam **board** (awarding body) and **level** for each of your

The names and codes for each of your exams, along with the tier, (H) or (F), where relevant

The length of your exam

Structure of the Day



- 8:40am for morning exams
- 1:30pm for afternoon exams
- Full school uniform (including lanyard)
- Opportunity to check seat location if students have forgotten notice board outside F block
- Students gather quietly outside allocated room QUIETLY
- Check equipment and hand in mobile phones etc.

Regulations & Expectations

即

- No food only water.
- No toilet breaks unless pre identified medical condition
- No writing or drawings on your hands or arms before or during the exam
- No mobile phones / smart watches on your person.
- Watches must be placed on the desk in front of you









In the Hall / Room



- ☐ Students find their seats quickly and in silence
- ☐ Students must check that they are sitting at the right desk (does it have their name on it?) and that they have the correct paper in front of them!
- **□** Follow all instructions
- Must write your <u>LEGAL</u> name on the exam paper as it appears on the exam card on your desk.
- Listen to the instructions given by the Exam Staff.
- These instructions are there to help students get it right!
- Raise a hand up if something is wrong.
- □ Do not attempt to communicate with anyone even non-verbally! (smiling, nodding etc)

Issues during the exam



- The fastest way to get any issues dealt with during the exam period is to speak to Ms Yates directly.
- It is important to make the exams office aware if there are going to be issues that you think might affect you as soon as possible.
- In most cases, there are things we can do to sort it out, but only if we know about it beforehand.

Results Day 2020



Thursday August 20th

Collect your own results from the school

Your results envelope will contain your results slip and what you can do if you have enquiries about your results and the review services that the boards offer

If you cannot collect your results in person, you will need to fill out and sign a form and the person collecting them for you will need to bring ID

Certificates



- ☐ Certificates evening will be held in December 2020
- If you cannot attend then you must collect them in person or a nominated person must have your written authorisation and their own I.D
- **☐** You must collect them within 12 month
- Once issued the school cannot replace them
- Expensive and time consuming to replace directly from Exam Boards
- You will need them for interviews and colleges will often ask for them as proof you have gained the grades that your results slip says you have.







Reminders: Sixth Form applications

Assistant Headteacher Jonathan Kelley

Achieving Excellence in a Learning Community

Sixth Form Applications



- All applications are to be completed online through our Admissions+ platform on the EPHS website. The deadline for application is 24th February.
- Each Year 11 student has an application form loaded onto the system containing their key information and student Predicted Grades. Log-in details have been sent out to students by email.
- Although the system does not allow students to apply for courses that that are unsupported by predicted grades, we do not want to limit the aspirations of any student. If you currently cannot apply for a particular course, please select selected courses in Section 5.
- All Year 11 students will be interviewed by a member of the SLT in February or March.
- ☐ If you have any questions about the application process, please ask me at the end of this evening or send an email to jkelley@ephs.ealing.sch.uk





If we get the rest of Year 11 right, your child can be confident that they will be happy with what they see when they open that envelope in August!

Thank you



Achieving Excellence in a Learning Community